

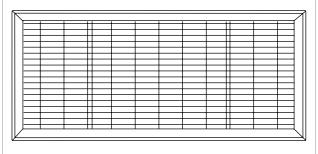


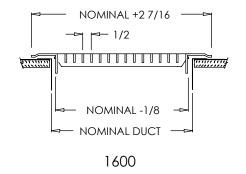
Residential Submittal

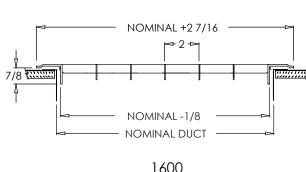
Heavy Duty Floor Grille with 0° Deflection

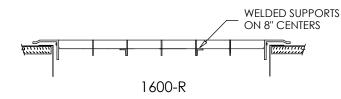
MODEL: 1600 Series

CSW Industrials Companies ———









Standard Features:

- Fixed bars with 0° deflection
- Heavy duty steel honeycomb construction
- Flush core and frame provides smooth surface
- Free area equals more than 75% of nominal size
- Bars run parallel to longest dimension
- · Available in even sizes only
- Rust resistant pre-coat with durable powder finish
- · Driftwood Tan or Soft White

Options:

Heavy Duty: Reinforced welded core and extra bar support for gymnasium or high traffic application (1600-HD)

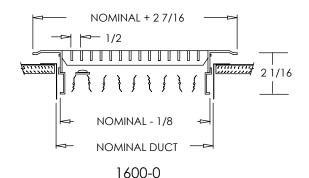
Recessed screwdriver-operated opposed blade damper (1600-0)

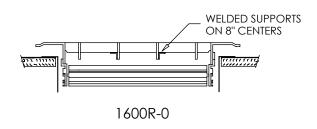
Reinforced welded core and opposed blade damper (1600HD-0)

Bars parallel to shortest dimension

Finishes:







Additional Information:

Submittal Notes

| Project / Location: | |
|---------------------|--|
| Engineer: | |
| Architect: | |
| Contractor: | |