

# H O S E A S S E M B L I E S

Part# **Application Description** 

### A. F273720



# 12' Natural Gas Patio Hose Assembly

(3/8" Female Pipe Thread x 3/8" Male Flare Quick Connect/Disconnect with Dust Plug and Cap)

Most commonly used for connecting natural/propane gas appliances to the existing low pressure supply.

# **Replacement Parts:**

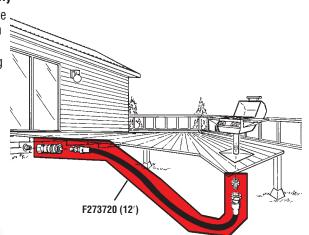
1 F276262: See page 14, item D

2 73709: Consult factory \*\*

3 73691: Consult factory\*\*

4 73693: Consult factory \*\*

5 73694: Consult factory \*\*



#### B. F276148



## 5' Propane Hose Assembly

(9/16 Left Hand Female Threads on **Both Ends**) Most commonly used as an extension hose as shown.

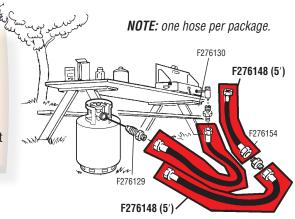
For additional length connect two F276148 hoses with F276154 brass

Use with Mr. Heater Part # F276154 (page 14, item C) to make longer or Mr. Heater Part # F276129 (page 13,

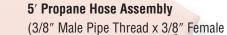
& F276130 (page 13, item E) to make it a portable appliance hose.

## Features:

- High Pressure Hose
- Most commonly used as an extension hose



## C. F276124



Pipe Thread)



Often used to connect low pressure appliances to low pressure regulators.

