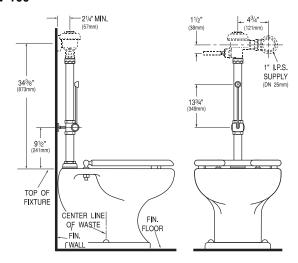
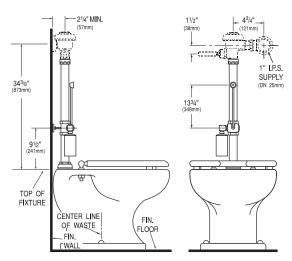


DV-100



DV-105



© Copyright 1997 SLOAN VALVE COMPANY Printed in U.S.A.

Slimline® Bedpan DV-100 Washer Diverter DV-105 **Assemblies**



Description

Slimline® Bedpan Washer Diverter Assembly for use in retrofit installations where Flushometers currently are installed and for replacing older in-line type bedpan washers.

Models

- DV-100 Standard
- \square DV-105 with Deoseptic Unit

Specifications

Bedpan Washer Diverter Assembly for use with Flushometer with the following features:

- Solid One-piece Body Construction
- Counter Balanced Pivot Assembly
- Solid Brass Spray Arm
- High Back Pressure Vacuum Breaker with One-piece Bottom Hex Coupling Nut
- Wall Support, Spud Coupling and Flange for 11/2" Top Spud
- Vacuum Breaker to be molded from PERMEX™ rubber compound for Chloramine resistance

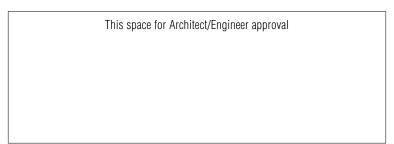
Diverter Assembly ONLY. Does NOT include Flushometer.

Variations

 \square BG Bio-Gard™ Spray Arm

 \square R Includes 1" I.P.S. Elbow (to raise existing water supply rough-in) and Pipe Support

See Accessories Section of Sloan catalog for details on these and other Flushometer variations.



The information contained in this document is subject to change without notice.

Made in the U.S.A.



SLOAN VALVE COMPANY • 10500 SEYMOUR AVE. • FRANKLIN PARK, IL 60131 PHONE: 1-800 982-5839 • FAX: 1-800 447-8329 • http://www.sloanvalve.com