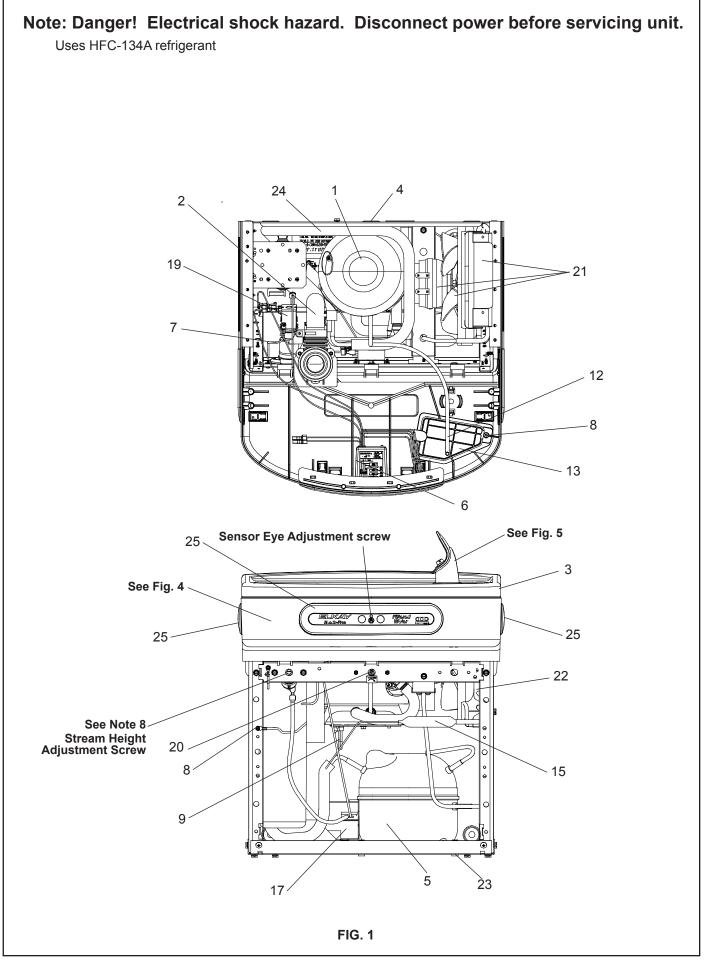
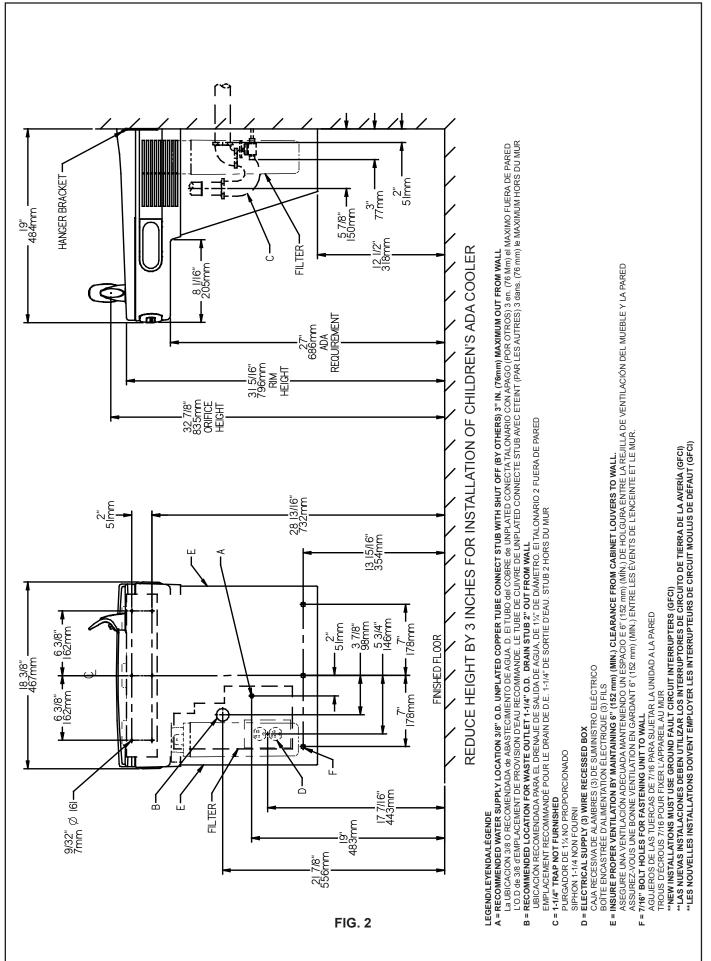


INSTALLATION, CARE & USE MANUAL

LZO[™] Series Sensor-Operated Water Coolers







1000003094 (Rev. B - 11/16)

HANGER BRACKETS & TRAP INSTALLATION

1) Remove hanger bracket fastened to back of cooler by removing one (1) screw.

2) Mount the hanger bracket as shown in Figure 2.

NOTE: Hanger Bracket MUST be supported securely. Add fixture support carrier if wall will not provide adequate support. Anchor hanger securely to wall using all six (6) 1/4 in. dia. mounting holes.

IMPORTANT:

5-7/8 in. (150mm) dimension from wall to centerline of trap must be maintained for proper fit.

INSTALLATION OF COOLER

- 3) Hang the cooler on the hanger bracket. Be certain the hanger bracket is engaged properly in the slots on the cooler back as shown in Figure 2.
- 4) Remove the four (4) screws holding the lower front panel at the bottom of cooler. Remove the front panel by pulling straight down and set aside.
- 5) Connect water inlet line--See Note 4 of General Instructions.
- 6) Install trap. Remove the slip nut and gasket from the trap and install them on the cooler waste line making sure that the end of the waste line fits into the trap. Assemble the slip nut and gasket to the trap and tighten securely.
- **IMPORTANT:** If it is necessary to cut the drain, loosen the screw at the black rubber boot and remove tube, check for leaks after re-assembly. 7) Plug in electrical power. Unit must have

electrical power to have water flow.

START UP

Also See General Instructions

8) Stream height is factory set at 35 PSI. If supply pressure varies greatly from this, adjust screw located on the left side below the push bar assembly on the crossbar. CW adjustment will raise stream and CCW adjustment will lower stream. For best adjustment, stream should hit basin approximately 6-1/2" (165mm) from bubbler on the downward slope of the basin.

NOTE: If continuous flow occurs at the end of the compressor cycle, turn cold control counterclockwise 1/4 turn.

9) Replace the front panel ensuring that the metal wrapper is secured inside of the upper shroud. Replace all four screws previously removed.

SENSOR RANGE ADJUSTMENT:

The electronic sensor used in this cooler is factory pre-set for a "visual" range of 36 inches (914 mm). If actual range varies greatly from this or a different setting is desired, follow the range adjustment procedure below:

- Using a small tip screwdriver, locate range adjustment screw through the small hole between the sensor lenses (See Page 1.) Turn this screw clockwise to increase range and counterclockwise to decrease range (See Fig. 3).

CAUTION: Complete range of sensor (24-36 inches/610-1168mm) is only one turn of the adjusting screw.

SENSOR WITH VISUAL FILTER MONITOR (VFM) - LZO SERIES:

The electronic sensor includes LED filter status indicators that are factory preset to monitor filter life. The sensor monitors the "ON" time of the water valve solenoid and keeps track of total time water is dispensed. There are (3) LED's and indicates the following:

Green LED (Good) indicates that the filter is operating within 0% - 80% of its life.

<u>Yellow LED</u> indicates that the filter is operating within 80% - 100% of its life.

Red LED (Replace) indicates that the filter needs to be replaced since it has reached end of filter life.

Once power is applied to the water cooler, if all three LED's flash then the Green LED illuminates, this indicates that there is some filter usage memory stored. When the Green LED comes on only, this indicates that the filter life is at absolute 0% of filter life. NOTE: You may have some very minimal filter life in memory upon receiving water cooler due to factory functional testing.

NOTE: The filter status will be retained until reset (see resetting filter monitor). The filter monitor will retain its memory even during a loss of power.

RESETTING VISUAL FILTER MONITOR (VFM):

In order to reset the visual filter monitor status LED's, you must remove the access panel (item 13) underneath the front dispenser. With your finger or straight blade screw driver, reach inside opening and depress the reset button located on the back of the sensor for a minimum of 1 second. (You may need a flashlight) Reinstall access panel and the Green LED should be illuminated indicating that the visual filter monitor has been reset.

SENSOR CONTROL: If sensor fails to operate valve mechanism or operates erratically, check the following.

- A. Ensure there are no obstructions within a 40 inch (1016mm) radius in front of cooler.
- B. Check wire connections at the solenoid valve and sensor. CAUTION: Make sure unit is unplugged before checking any wiring.
- C. Ensure proper operation of solenoid valve. If there is an audible clicking sound yet no water flows, look for an obstruction in the valve itself or elsewhere in the water supply line.

Service Instructions

Lower and Upper Shroud

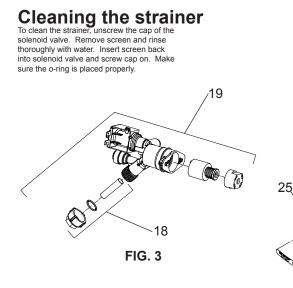
To access the refrigeration system and plumbing connections, remove four screws from bottom of cooler to remove the lower shroud. To remove the upper shroud for access to the pushbars, regulator, solenoid valve or other components located in the top of the unit, remove lower shroud, disconnect drain, remove four screws from tabs along lower edge of upper shroud, unplug two wires and water tube.

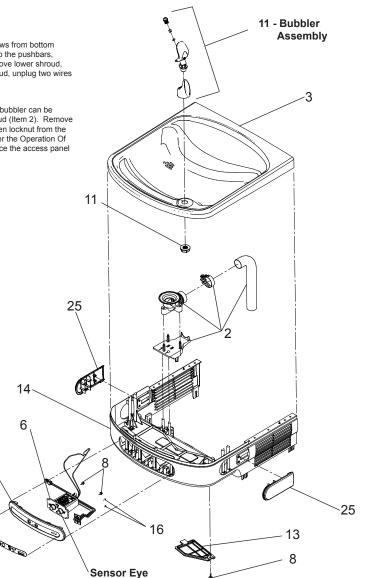
Bubbler

To remove the bubbler, first disconnect the power supply. The underside of the bubbler can be reached through the access panel (Item 13) on the underside of the upper shroud (Item 2). Remove the access panel by removing the retaining screw. To remove the bubbler, loosen locknut from the underside of the bubbler and remove the tubing from the quick connect fittings per the Operation Of Quick Connect Fittings section in the General Instructions. After servicing, replace the access panel and retaining screw.

NOTE:

When installing replacement bubbler and pedestal, tighten nut (Item 11) only to hold parts snug in position. Do Not Overtighten.



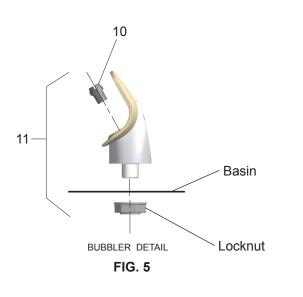




Adjustment Screw

CLEANING

Warm, soapy water or mild household cleaning products can be used to clean the exterior panels of the EZ coolers. Extra caution should be used to clean the mirror finished stainless steel panels. They can be easily scratched and should only be cleaned with mild soap and water or Windex glass cleaner and a clean, soft cloth Use of harsh chemicals or petroleum based or abrasive cleaners **will void the warranty**.



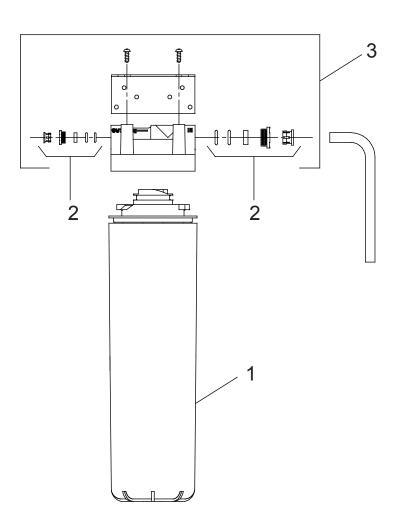


Fig. 6

WATERSENTRY® Filter Detail Detaile WATERSENTRY® Filtro Description WATERSENTRY® Filtrage

WATERSENTRY® FILTER PARTS LIST (See Fig. 6)			LISTA DE PIEZAS DEL FILTRO (Vea la Fig. 6)	LISTE DES PIÈCES DU FILTRE (Voir Fig. 6)
ITEM NO.	PART NO.	DESCRIPTION	DESCRIPCIÓN	DESCRIPTION
1 2 3	51299C 98926C 0000000746	Filter Assy-1500 Gal. Kit-Filter Head Fitting Includes John Guest Fitting & 3/8" Elbow Fitting Assy-Filter & Bracket includes Fltr Head/Mtg Bkt/	Ensamblado del Filtro-1500 Galón Montaje Cabeza Kit Filtro-Incluye John Guest Montaje y 3/8" Codo Conjunto del Filtro y Soporte, Incluye Filtro Soporte/John Guest Guarniciones/	Ens. filtre-1500 Gallon Raccord Tête de Filtre Kit-InclutJohn Guest Montage et 3/8" Raccord en Coude Assemblêe-Filtre et Support Inclut Filtre/Montage Support/John Guest/
		John Guest Ftgs/Screws	Tornillos de Montaje de Cabeza	Vis à Têtê

7 30873C Wire - Jumper 8 98898C Kit - Hardware (EZ) for Panels 9 36285C Power Cord (Refrig. Unit) 10 40322C Orifice Assy. 11 56073C Kit - Bubbler Assy/Nut 12 56092C Poly Tubing (Cut to Length) 13 56213C Panel - Access 14 56228C Upper Shroud Assembly 15 66703C Drier 16 75710C 2-28 x.250 48-2 Plastite Screw 17 0000000238 Kit - Compr Elect Relay/Overload/Cover 18 98169C Kit - Replacement Cap/Screen/O-Ring 19 98466C Kit - Solenoid Vir/Regulator/Nut Assy. 20 98773C Kit - Compr Mtg Hdwe//Srommets//Sitps/Studs 21 98777C Kit - Compr Mtg Hdwe//Srommets/Clips/Studs 22 98777C Kit - Compr Mtg Hdwe//Srommets/Clips/Studs 24 98778C Kit - Heatx/Drier 25 98897C Kit - LZO Pushbar Front/Side 26 988986C Kit - Hardware (EZ) for Panels	115V PARTS LIST					
2 97970C Kit - Drain Replacement (EZ)(Brkt/Tube/Ftg/Clamp) 3 55001109 Basin - Stainless Steel 4 28401C Hanger Bracket *5 36322C Compressor Serv. Pack 6 36266C Sensor - VFM 3 36266C Sensor Assy - (Less Refrig. Unit)(Sensor/Fitting/Pin Terminal) 7 30873C Wire - Jumper 8 98898C Kit - Hardtware (EZ) for Panels 9 36285C Power Cord (Refrig. Unit) 10 40322C Orifice Assy. 11 56073C Kit - Bubbler Assy/Nut 12 56092C Poly Tubing (Cut to Length) 13 56213C Panel - Access 14 56228C Upper Shroud Assembly 15 66703C Drier 16 75710C 2-28 x .250 48-2 Plastite Screw 17 000000238 Kit - Compr Elect Relay/Overload/Cover 18 98169C Kit - Solenoid Viv/Regulator/Nut Assy. 20 98775C Kit - Compr Mtg Hdwe/Grommets/Clips/Studs			DESCRIPTION			
3 55001109 Basin - Stainless Steel 4 28401C Hanger Bracket *5 36322C Compressor Serv. Pack 6 36266C Sensor - VFM 3 36266C Sensor Assy - (Less Refrig. Unit)(Sensor/Fitting/Pin Terminal) 7 30873C Wire - Jumper 8 98898C Kit - Hardware (EZ) for Panels 9 36285C Power Cord (Refrig. Unit) 10 40322C Orifice Assy. 11 56073C Kit - Bubbler Assy/Nut 12 56092C Poly Tubing (Cut to Length) 13 56213C Panel - Access 14 56228C Upper Shroud Assembly 15 66703C Drier 17 000000238 Kit - Compr Elect Relay/Overload/Cover 18 98169C Kit - Solenoid VIv/Regulator/Nut Assy. 20 98773C Kit - Fan Motor Assy/Blade/Motor/Shroud/Screws/Nut 22 98776C Kit - Compr Mtg Hdwe/Grommets/Clips/Studs 24 98777C Kit - Compr Mtg Hdwe/Grommets/Clips/Studs <td></td> <td>98724C</td> <td>Kit - Evaporator Replacement Assy.</td>		98724C	Kit - Evaporator Replacement Assy.			
4 28401C Hanger Bracket *5 36322C Compressor Serv. Pack 6 36263C Sensor - VFM 36266C Sensor Assy - (Less Refrig. Unit)(Sensor/Fitting/Pin Terminal) 7 30873C Wire - Jumper 8 98898C Kit - Hardware (EZ) for Panels 9 36285C Power Cord (Refrig. Unit) 10 40322C Orifice Assy. 11 56073C Kit - Bubbler Assy/Nut 12 56092C Poly Tubing (Cut to Length) 13 56213C Panel - Access 14 56228C Upper Shroud Assembly 15 66703C Drier 16 75710C 2-28 x.250 48-2 Plastite Screw 17 0000000238 Kit - Compr Elect Relay/Overload/Cover 18 98169C Kit - Replacement CarJ/Screen/O-Ring 19 984466C Kit - Solenoid VIv/Regulator/Nut Assy. 20 98773C Kit - Compr Mtg Hdwe/Grommets/Clips/Studs 21 98776C Kit - Compr Mtg Hdwe/Grommets/Clips/Studs 2		97970C	Kit - Drain Replacement (EZ)(Brkt/Tube/Ftg/Clamp)			
*5 36322C Compressor Serv. Pack 6 36263C Sensor - VFM 36266C Sensor Assy - (Less Refrig. Unit)(Sensor/Fitting/Pin Terminal) 7 30873C Wire - Jumper 8 98898C Kit - Hardware (EZ) for Panels 9 36285C Power Cord (Less Refrig. Unit) 10 40322C Orifice Assy. 11 56073C Kit - Bubbler Assy/Nut 12 56092C Poly Tubing (Cut to Length) 13 56213C Panel - Access 14 56228C Upper Shroud Assembly 15 66703C Drier 16 75710C 2-28 x. 250 48-2 Plastite Screw 17 000000238 Kit - Compr Elect Relay/Overload/Cover 18 98169C Kit - Solenoid VIv/Regulator/Nut Assy. 20 98773C Kit - Condenser/Drier 23 98776C Kit - Compr Mtg Hdwe/Grommets/Clips/Studs 24 98776C Kit - Compr Mtg Hdwe/Grommets/Clips/Studs 24 98778C Kit - LZO Pushbar Front/Side <		55001109	Basin - Stainless Steel			
6 36263C Sensor - VFM 36266C Sensor Assy - (Less Refrig. Unit)(Sensor/Fitting/Pin Terminal) 7 30873C Wire - Jumper 8 98898C Kit - Hardware (EZ) for Panels 9 36285C Power Cord (Refrig. Unit) 10 40322C Orifice Assy. 11 56073C Kit - Bubbler Assy/Nut 12 56092C Poly Tubing (Cut to Length) 13 56213C Panel - Access 14 56228C Upper Shroud Assembly 15 66703C Drier 16 75710C 2-28 x .250 48-2 Plastite Screw 17 000000238 Kit - Compr Elect Relay/Overload/Cover 18 98169C Kit - Solenoid VIv/Regulator/Nut Assy. 20 98773C Kit - Cold Control/Screws/Nut 21 98776C Kit - Compr Mig Hdwe/Grommets/Clips/Studs 24 98776C Kit - Compr Mig Hdwe/Grommets/Clips/Studs 24 98776C Kit - LZO Pushbar Front/Side 25 98898C Kit - LZD Pushbar Front/Side		28401C	Hanger Bracket			
36266C Sensor Assy - (Less Refrig. Unit)(Sensor/Fitting/Pin Terminal) 7 30873C Wire - Jumper 8 98898C Kit - Hardware (EZ) for Panels 9 36285C Power Cord (Refrig. Unit) 10 40322C Orifice Assy. 11 56073C Kit - Bubbler Assy/Nut 12 56092C Poly Tubily (Cut to Length) 13 56213C Panel - Access 14 56228C Upper Shroud Assembly 15 66703C Drier 16 75710C 2-28 x .250 48-2 Plastite Screw 17 0000000238 Kit - Compr Elect Relay/Overload/Cover 18 98169C Kit - Replacement Cap/Screen/O-Ring 19 98466C Kit - Solenoid VIv/Regulator/Nut Assy. 20 98773C Kit - Gondenser/Drier 21 98775C Kit - Compr Mtg Hdwe/Grommets/Clips/Studs 24 98777C Kit - Compr Mtg Hdwe/Grommets/Clips/Studs 24 98778C Kit - LZO Pushbar Front/Side 25 98898C Kit - Hardware (EZ) for Panels		36322C				
7 30873C Wire - Jumper 8 98898C Kit - Hardware (EZ) for Panels 9 36285C Power Cord (Refrig. Unit) 10 40322C Orifice Assy. 11 56073C Kit - Bubbler Assy/Nut 12 56092C Poly Tubing (Cut to Length) 13 56213C Panel - Access 14 56228C Upper Shroud Assembly 15 66703C Drier 16 75710C 2-28 x.250 48-2 Plastite Screw 17 0000000238 Kit - Compr Elect Relay/Overload/Cover 18 98169C Kit - Replacement Cap/Screen/O-Ring 19 98466C Kit - Solenoid Vir/Regulator/Nut Assy. 20 98773C Kit - Compr Mtg Hdwe//Srommets//Sitps/Studs 21 98777C Kit - Compr Mtg Hdwe//Srommets/Clips/Studs 22 98777C Kit - Compr Mtg Hdwe//Srommets/Clips/Studs 24 98778C Kit - Heatx/Drier 25 98897C Kit - LZO Pushbar Front/Side 26 988986C Kit - Hardware (EZ) for Panels	6	36263C	Sensor - VFM			
8 98898C Kit - Hardware (EZ) for Panels 9 36285C Power Cord (Refrig. Unit) 31376C Power Cord (Less Refrig. Unit) 10 40322C Orifice Assy. 11 56073C Kit - Bubbler Assy/Nut 12 56092C Poly Tubing (Cut to Length) 13 56213C Panel - Access 14 56228C Upper Shroud Assembly 15 66703C Drier 16 75710C 2-28 x. 250 48-2 Plastite Screw 17 000000238 Kit - Compr Elect Relay/Overload/Cover 18 98169C Kit - Replacement Cap/Screen/O-Ring 19 98466C Kit - Solenoid VIv/Regulator/Nut Assy. 20 98773C Kit - Condenser/Drier 23 98776C Kit - Compr Mtg Hdwe/Grommets/Clips/Studs 24 98778C Kit - LZO Pushbar Front/Side 25 98897C Kit - LZO Pushbar Front/Side 26 98898C Kit - Hardware (EZ) for Panels NS 100000888 Kit - EZTL Wrapper/Serv Label - Stainless (R)	1	36266C	Sensor Assy - (Less Refrig. Unit)(Sensor/Fitting/Pin Terminal)			
9 36285C Power Cord (Refrig. Unit) 10 40322C Orifice Assy. 11 56073C Kit - Bubbler Assy/Nut 12 56092C Poly Tubing (Cut to Length) 13 56213C Panel - Access 14 56228C Upper Shroud Assembly 15 66703C Drier 16 75710C 2-28 x .250 48-2 Plastite Screw 17 000000238 Kit - Compr Elect Relay/Overload/Cover 18 98169C Kit - Solenoid VIv/Regulator/Nut Assy. 20 98773C Kit - Cold Control/Screws/ 21 98776C Kit - Compr Mig Hdwe/Grommets/Clips/Studs 22 98776C Kit - Compr Mig Hdwe/Grommets/Clips/Studs 24 98778C Kit - LZO Pushbar Front/Side 25 98897C Kit - LZO Pushbar Front/Side 26 98898C Kit - EZTL Wrapper/Serv Label - Stainless (R)	7	30873C	Wire - Jumper			
0 31376C Power Cord (Less Refrig. Unit) 10 40322C Orifice Assy. 11 56073C Kit - Bubbler Assy/Nut 12 56092C Poly Tubing (Cut to Length) 13 56213C Panel - Access 14 56228C Upper Shroud Assembly 15 66703C Drier 16 75710C 2-28 x.250 48-2 Plastite Screw 17 0000000238 Kit - Compr Elect Relay/Overload/Cover 18 98169C Kit - Replacement Cap/Screen/O-Ring 19 98466C Kit - Solenoid VI/Regulator/Nut Assy. 20 98773C Kit - Gondenser/Drier 21 98775C Kit - Fan Motor Assy/Blade/Motor/Shroud/Screws/Nut 22 98776C Kit - Compr Mtg Hdwe/Grommets/Clips/Studs 24 98778C Kit - LZO Pushbar Front/Side 25 98897C Kit - Hardware (EZ) for Panels 26 98898C Kit - EZTL Wrapper/Serv Label - Stainless (R) NS 100000888 Kit - EZTL Wrapper/Serv Label - Stainless (R)		98898C	Kit - Hardware (EZ) for Panels			
10 40322C Orifice Assy. 11 56073C Kit - Bubbler Assy/Nut 12 56092C Poly Tubing (Cut to Length) 13 56213C Panel - Access 14 56228C Upper Shroud Assembly 15 66703C 2-28 x.250 48-2 Plastite Screw 17 0000000238 Kit - Compr Elect Relay/Overload/Cover 18 98169C Kit - Replacement Cap/Screen/O-Ring 19 98466C Kit - Solenoid VIv/Regulator/Nut Assy. 20 98773C Kit - Cond Control/Screws/Nut 21 98776C Kit - Fan Motor Assy/Blade/Motor/Shroud/Screws/Nut 22 98776C Kit - Compr Mtg Hdwe/Grommets/Clips/Studs 24 98778C Kit - LZO Pushbar Front/Side 25 98897C Kit - LZO Pushbar Front/Side 26 98898C Kit - Heatx/Drier 25 98897C Kit - Hats/Drier 26 98898C Kit - Hats/Drier 26 98898C Kit - EZTL Wrapper/Serv Label - Stainless (R)	9	36285C	Power Cord (Refrig. Unit)			
11 56073C Kit - Bubbler Assy/Nut 12 56092C Poly Tubing (Cut to Length) 13 56213C Panel - Access 14 56228C Upper Shroud Assembly 15 66703C Drier 16 75710C 2-28 x. 250 48-2 Plastite Screw 17 000000238 Kit - Compr Elect Relay/Overload/Cover 18 98169C Kit - Replacement Cap/Screen/O-Ring 19 98466C Kit - Solenoid VIv/Regulator/Nut Assy. 20 98773C Kit - Condenser/Drier 23 98776C Kit - Compr Mtg Hdwe/Grommets/Clips/Studs 24 98778C Kit - Compr Mtg Hdwe/Grommets/Clips/Studs 24 98778C Kit - LZO Pushbar Front/Side 25 98897C Kit - LZO Pushbar Front/Side 26 98898C Kit - Hardware (EZ) for Panels NS 1000000888 Kit - EZTL Wrapper/Serv Label - Stainless (R)	1	31376C	Power Cord (Less Refrig. Unit)			
12 56092C Poly Tubing (Cut to Length) 13 56213C Panel - Access 14 56228C Upper Shroud Assembly 15 66703C Drier 16 75710C 2-28 x.250 48-2 Plastite Screw 17 000000238 Kit - Compr Elect Relay/Overload/Cover 18 98169C Kit - Replacement Cap/Screen/O-Ring 19 98466C Kit - Solenoid VIv/Regulator/Nut Assy. 20 98773C Kit - Compr Idect Meday/Overload/Coversews/Nut 21 98775C Kit - Fan Motor Assy/Blade/Motor/Stroud/Screws/Nut 22 98776C Kit - Compr Mtg Hdwe/Grommets/Clips/Studs 24 98777C Kit - Compr Mtg Hdwe/Grommets/Clips/Studs 24 98778C Kit - LZO Pushbar Front/Side 25 98897C Kit - LZO Pushbar Front/Side 26 98898C Kit - Hardware (EZ) for Panels NS 100000888 Kit - EZTL Wrapper/Serv Label - Stainless (R)	10	40322C	Orifice Assy.			
13 56213C Panel - Access 14 56228C Upper Shroud Assembly 15 66703C Drier 16 75710C 2-28 x. 250 48-2 Plastite Screw 17 0000000238 Kit - Compr Elect Relay/Overload/Cover 18 98169C Kit - Replacement Cap/Screen/O-Ring 19 98466C Kit - Solenoid Viv/Regulator/Nut Assy. 20 98773C Kit - Condenser/Drier 21 98775C Kit - Fan Motor Assy/Blade/Motor/Shroud/Screws/Nut 22 98776C Kit - Compr Mtg Hdwe//Grommets/Clips/Studs 24 98778C Kit - LZO Pushbar Front/Side 25 98897C Kit - LZO Pushbar Front/Side 26 98898C Kit - Hardware (EZ) for Panels NS 100000888 Kit - EZTL Wrapper/Serv Label - Stainless (R)	11	56073C	Kit - Bubbler Assy/Nut			
14 56228C Upper Shroud Assembly 15 66703C Drier 16 75710C 2-28 x.250 48-2 Plastite Screw 17 0000000238 Kit - Compr Elect Relay/Overload/Cover 18 98169C Kit - Replacement Cap/Screen/O-Ring 19 98466C Kit - Solenoid VIv/Regulator/Nut Assy. 20 98773C Kit - Cold Control/Screws 21 98776C Kit - Fan Motor Assy/Blade/Motor/Shroud/Screws/Nut 22 98776C Kit - Compr Mtg Hdwe/Grommets/Clips/Studs 23 98777C Kit - Compr Mtg Hdwe/Grommets/Clips/Studs 24 98778C Kit - LZO Pushbar Front/Side 25 98897C Kit - Hasty/Drier 25 98897C Kit - Hasty/Drier 26 98898C Kit - Hasty/Drier 26 98898C Kit - EZTL Wrapper/Serv Label - Stainless (R)	12	56092C	Poly Tubing (Cut to Length)			
15 66703C Drier 16 75710C 2-28 x. 250 48-2 Plastite Screw 17 000000238 Kit - Compr Elect Relay/Overload/Cover 18 98169C Kit - Replacement Cap/Screen/O-Ring 19 98466C Kit - Solenoid Vlv/Regulator/Nut Assy. 20 98773C Kit - Cond control/Screws 21 98775C Kit - Condenser/Drier 23 98777C Kit - Compr Mtg Hdwe/Grommets/Clips/Studs 24 98778C Kit - LZO Pushbar Front/Side 25 98897C Kit - LZO Pushbar Front/Side 26 98898C Kit - EZTL Wrapper/Serv Label - Stainless (R)	13	56213C	Panel - Access			
16 75710C 2-28 x.250 48-2 Plastite Screw 17 000000238 Kit - Compr Elect Relay/Overload/Cover 18 98169C Kit - Replacement Cap/Screen/O-Ring 19 98466C Kit - Solenoid VIv/Regulator/Nut Assy. 20 98773C Kit - Compr Miter Control/Screws 21 98775C Kit - Fan Motor Assy/Blade/Motor/Shroud/Screws/Nut 22 98776C Kit - Compr Mtg Hdwe/Grommets/Clips/Studs 24 98777C Kit - Compr Mtg Hdwe/Grommets/Clips/Studs 25 98897C Kit - LZO Pushbar Front/Side 26 98898C Kit - Hardware (EZ) for Panels NS 100000888 Kit - EZTL Wrapper/Serv Label - Stainless (R)	14	56228C	Upper Shroud Assembly			
17 000000238 Kit - Compr Elect Relay/Overload/Cover 18 98169C Kit - Replacement Cap/Screen/O-Ring 19 98466C Kit - Solenoid VIv/Regulator/Nut Assy. 20 98773C Kit - Cold Control/Screws 21 98775C Kit - Fan Motor Assy/Blade/Motor/Shroud/Screws/Nut 22 98776C Kit - Condenser/Drier 23 98777C Kit - Compr Mtg Hdwe/Grommets/Clips/Studs 24 98778C Kit - LZO Pushbar Front/Side 25 98897C Kit - LZO Pushbar Front/Side 26 98898C Kit - Harty/Drier 27 98887C Kit - LZO Pushbar Front/Side 26 98898C Kit - EZTL Wrapper/Serv Label - Stainless (R)	15	66703C	Drier			
18 98169C Kit - Replacement Cap/Screen/O-Ring 19 98466C Kit - Solenoid VIv/Regulator/Nut Assy. 20 98773C Kit - Cold Control/Screws 21 98775C Kit - Fan Motor Assy/Blade/Motor/Shroud/Screws/Nut 22 98776C Kit - Condenser/Drier 23 98777C Kit - Compr Mtg Hdwe/Grommets/Clips/Studs 24 98778C Kit - LZO Pushbar Front/Side 25 98897C Kit - LZO Pushbar Front/Side 26 98898C Kit - Hasty/Drier 25 98897C Kit - LZO Pushbar Front/Side 26 98898C Kit - EZTL Wrapper/Serv Label - Stainless (R)	16	75710C	2-28 x .250 48-2 Plastite Screw			
19 98466C Kit - Solenoid VIv/Regulator/Nut Assy. 20 98773C Kit - Cold Control/Screws/ 21 98775C Kit - Fan Motor Assy/Blade/Motor/Shroud/Screws/Nut 22 98776C Kit - Condenser/Drier 23 98777C Kit - Compr Mtg Hdwe/Grommets/Clips/Studs 24 98778C Kit - LCO Pushbar Front/Side 25 98897C Kit - LZO Pushbar Front/Side 26 98898C Kit - LZO Fushbar Front/Side 26 98898C Kit - EZTL Wrapper/Serv Label - Stainless (R)	17	000000238	Kit - Compr Elect Relay/Overload/Cover			
20 98773C Kit - Cold Control/Screws 21 98775C Kit - Fan Motor Assy/Blade/Motor/Shroud/Screws/Nut 22 98776C Kit - Condenser/Drier 23 98777C Kit - Compr Mtg Hdwe/Grommets/Clips/Studs 24 98778C Kit - Heatx/Drier 25 98897C Kit - LZO Pushbar Front/Side 26 98898C Kit - Hardware (EZ) for Panels NS 100000888 Kit - EZTL Wrapper/Serv Label - Stainless (R)	18	98169C	Kit - Replacement Cap/Screen/O-Ring			
21 98775C Kit - Fan Motor Assy/Blade/Motor/Shroud/Screws/Nut 22 98776C Kit - Condenser/Drier 23 98777C Kit - Compr Mtg Hdwe/Grommets/Clips/Studs 24 98778C Kit - Heatx/Drier 25 98897C Kit - LZO Pushbar Front/Side 26 98898C Kit - Hardware (EZ) for Panels NS 100000888 Kit - EZTL Wrapper/Serv Label - Stainless (R)	19	98466C	Kit - Solenoid VIv/Regulator/Nut Assy.			
22 98776C Kit - Condenser/Drier 23 98777C Kit - Compr Mtg Hdwe/Grommets/Clips/Studs 24 98778C Kit - Heatv/Drier 25 98897C Kit - LZO Pushbar Front/Side 26 98898C Kit - Hardtware (EZ) for Panels NS 1000000888 Kit - EZTL Wrapper/Serv Label - Stainless (R)	20	98773C	Kit - Cold Control/Screws			
23 98777C Kit - Compr Mtg Hdwe/Grommets/Clips/Studs 24 98778C Kit - Heatv/Drier 25 98897C Kit - LZO Pushbar Front/Side 26 98898C Kit - Hardware (EZ) for Panels NS 100000888 Kit - EZTL Wrapper/Serv Label - Stainless (R)	21	98775C	Kit - Fan Motor Assy/Blade/Motor/Shroud/Screws/Nut			
24 98778C Kit - Heatx/Drier 25 98897C Kit - LZO Pushbar Front/Side 26 98898C Kit - Hardware (EZ) for Panels NS 1000000888 Kit - EZTL Wrapper/Serv Label - Stainless (R)	22	98776C	Kit - Condenser/Drier			
25 98897C Kit - LZO Pushbar Front/Side 26 98898C Kit - Hardware (EZ) for Panels NS 1000000888 Kit - EZTL Wrapper/Serv Label - Stainless (R)	23	98777C	Kit - Compr Mtg Hdwe/Grommets/Clips/Studs			
26 98898C Kit - Hardware (EZ) for Panels NS 1000000888 Kit - EZTL Wrapper/Serv Label - Stainless (R)	24	98778C	Kit - Heatx/Drier			
NS 100000888 Kit - EZTL Wrapper/Serv Label - Stainless (R)	25	98897C	Kit - LZO Pushbar Front/Side			
	26	98898C	Kit - Hardware (EZ) for Panels			
	NS	100000888	Kit - EZTL Wrapper/Serv Label - Stainless (R)			
		1000000944	Kit - EZTL Wrapper/Serv Label - Light Grey (R)			

WIRING DIAGRAM - LZO 115V

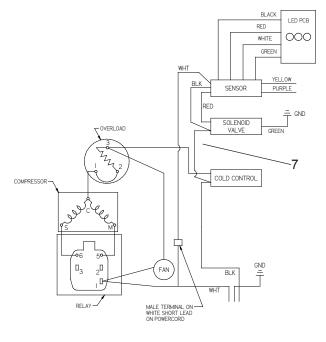


FIG. 7

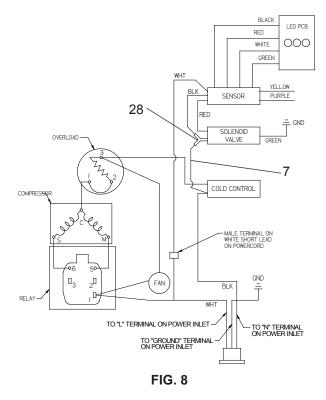
*INCLUDES RELAY & OVERLOAD. IF UNDER WARRANTY, REPLACE WITH SAME COMPRESSOR USED IN ORIGINAL ASSEMBLY. NOTE: All correspondence pertaining to any of the above water coolers or orders for repair parts MUST include Model No. and Serial No. of cooler, name and part

220V PARTS LIST

number of replacement part.

ITEM NO.	PART NO.	DESCRIPTION
*5	1000002147	Compressor Serv. Pak (220V/50Hz)
	1000002146	Compressor Serv. Pak (220V/60Hz)
9	36066C	Power Cord
17	98751C	Kit - Overload/Relay/Cvr (220V/50Hz)
	98752C	Kit - Overload/Relay/Cvr (220V/60Hz)
19	000000802	Kit - Solenoid Valve/Reg./Nut Assy. (220V/60Hz)
21	000000245	Kit - Fan Motor/Blade (220V 50Hz-60Hz)
28	33133000	Adapt - Tab .250
NS	28030C	Brkt - Power Inlet
NS	35826C	Inlet Power

WIRING DIAGRAM - LZO 230V



PRINTED IN U.S.A. IMPRESO EN LOS E.E.U.U. IMPRIMÉ AUX É.-U.

FOR PARTS, CONTACT YOUR LOCAL DISTRIBUTOR OR CALL 1.800.834.4816

REPAIR SERVICE INFORMATION TOLL FREE NUMBER 1.800.260.6640

ELKAY MANUFACTURING COMPANY • 2222 CAMDEN COURT • OAK BROOK, IL 60523 • 630.574.8484