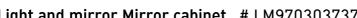
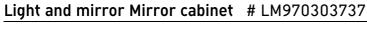

SOURAVIT







Mirror cabinet	Dimension	Weight	Order number
cIAPMO®ELECTRICAL, 2 interior lights (fluorescent tube T5 14 W 835 W), 3 mirror doors, 4 glass shelves, 1 opened compartment glass shelf, 1 rail, GFCI outlets are not supplied by the manufacturer (GFCI outlets can be added to the cabinet by a certified electrician on the job site), Mirror cabinets require a GFCI 110 V 60 Hz power source. Flat plug will be supplied with the mirror cabinet			
Colors			
M37 White Aluminum (Decor)			
Variant			
	47 1/4" x 7 1/4" Inch		LM970303737
Infobox			
# LM 9703 is available from stock			
Suitable products			
Box drawer 1 box drawer large, Height: 3 1/2", 6 1/4" x 4 3/4" Inch	6 1/4" x 4 3/4" Inch		UV9913
Box drawer 1 box drawer small, Height: 3 1/2", 3 1/8" x 4 3/4" Inch	3 1/8" x 4 3/4" Inch		UV9914

All drawings contain the necessary measurements which are subject to standard tolerances. They are stated in inch & mm and are nonbinding. Exact measurements, in particular for customized installation scenarios, can only be taken from the finished ceramic piece.