For Industrial Process Applications

Job Name	Contractor
Job Location	Approval
Engineer	Contractor's P.O. No.
Approval	Representative

Series 560, H560

Mini Water Pressure Reducing Valves*

Sizes: 1/4", 1/4" & 3/4" Male x 3/4" Female (3, 8 & 20 x 20mm) Hose Connection

Series 560, H560 Mini Water Pressure Reducing Valves are designed to reduce incoming water pressure to a sensible level to protect plumbing system components and reduce water consumption. This series is ideal where a small economical package is required such as on special industrial process applications, miscellaneous plumbing applications and OEM equipment. Series 560 and H560 are suitable for water supply pressures up to 300psi (21 bar).

Features

- Rugged brass body
- Stainless steel stem and spring
- Oversized orifices
- Comes standard with 1/8" (3mm) gauge port (plugged)
- Heavy duty adjusting screw. Adjusting screw is both slotted and knurled.

Models

female threaded inlet x female threaded outlet

H560 female hose connection inlet x male hose connection outlet for grid systems. Also used on recreational

vehicles.


Options

G gauge

Specifications

A Mini Water Pressure Reducing Valve shall be installed where indicated on the plans. Valve shall have a brass body and stainless steel stem and spring. Valve shall come standard with a 1/6" gauge port. Valve shall be a Watts Series 560 (threaded), H560 (hose connection).

*A water saving test program concluded that reducing the supply pressure from 80 – 50psi (551 – 346 kPa) resulted in a water savings of 30%.





Dimensions - Weights

MODEL	DIMENSIONS						WEIGHTS			
		Α	В		С		D			
	in.	mm	in.	mm	in.	mm	in.	mm	OZ.	kgs.
560	11/2	38	1/8	3	2	51	1/2	12.7	4.75	.14
560G	11/2	38	1/8	3	2	51	1/2	12.7	6.50	.18
H560	3	76	1/8	3	2	51	1/2	12.7	5.50	.16
H560G	3	76	1/8	3	2	51	1/2	12.7	7.25	.21



Materials

Body: Brass
Seat: Buna-N

Diaphragm:Buna-NStem:Stainless SteelSpring:Stainless Steel

Pressure - Temperature

560

Temperature Range: $33^{\circ}F - 140^{\circ}F$ ($.6^{\circ}C - 60^{\circ}C$) Maximum Working Pressure: 300psi (21 bar)

Reduced Pressure Range:

	Ra	Std. set at		
Suffix	psi	bar	psi	bar
Α	0 – 25	0 - 1.7	15	1.0
В	0 - 60	0 - 4.1	40	2.8
C	0 – 125	0 - 8.6	80	5.6

H560

Temperature Range: 33°F – 140°F (.6°C – 60°C)

Maximum Working Pressure: 150psi (10.3 bar)

Adjustable Reduced Pressure Range: 10 – 60psi

(68.9 - 413.7 kPa)

Standard Reduced Pressure Setting: 40psi (276 kPa)

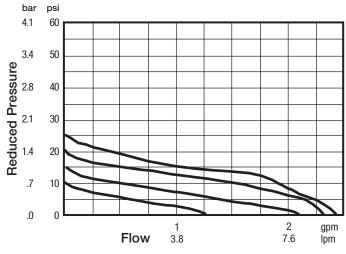
Delivery Capacity up to 250 gallons per hour

Standards

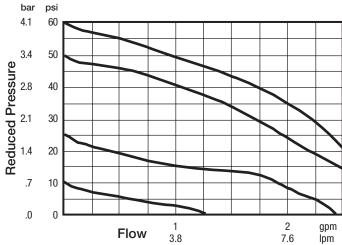
H560 listed by IAPMO.

Capacity

Reduced pressure range: 0 – 25psi (0 – 1.7 bar) Initial pressure: 100psi (6.9 bar)



Reduced pressure range: 0 – 60psi (0 – 4.1 bar) Initial pressure: 100psi (6.9 bar)



Reduced pressure range: 0 – 125psi (0 – 8.6 bar) Initial pressure: 100 – 150psi (6.9 – 10.3 bar)

