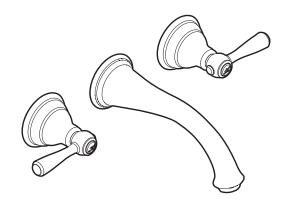


Specifications

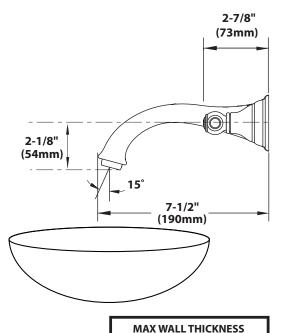


KINGSLEY™ **Two-Handle Wall Mount Faucet**

Models: T6107 series

Valve: 9400





CRITICAL DIMENSIONS

2-7/16" Dia.

(DO NOT SCALE)

DESCRIPTION

- Metal construction with various finishes identified by suffix
- Designed to be installed through 2, 1-1/4" and 1, 1" min. dia holes
- 1/2" copper connections
- Adaptable for non-8" centers

OPERATION

- Maximum handle rotation angle is 90° to full on for either handle
- Rotate hot side counterclockwise to open and clockwise to close
- Rotate cold side clockwise to open and counterclockwise to close

FLOW

Flow is limited to 1.5 gpm max (5.7L/min) at 60 psi, for products made before October 2008 flow is limited to 2.2 gpm max (8.3 L/min)

1224 cartridge design nonmetallic/nonferrous and stainless steel material

STANDARDS

When trim kit is added to M-Pact valve, the product is:

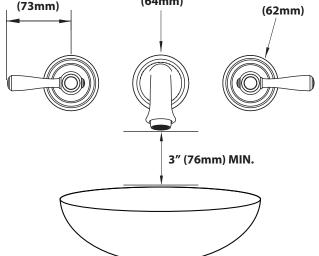
- Third party certified to WaterSense,® CSA B125.1, ASME A112.18.1, and all applicable requirements referenced therein including NSF61/9
- Contains no more than 0.25% weighted average lead content
- Complies with California Proposition 65 and with the Federal Safe Drinking Water Act
- ADA (for lever handles

2-7/8"

WARRANTY

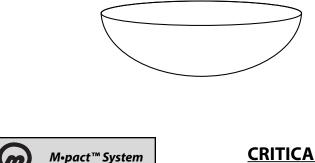
Rev. 3/11

- Lifetime limited warranty against leaks, drips and finish defects to the original consumer purchaser
- 5 year warranty if used in commercial installations



2-1/2"

(64mm)



FOR MORE INFORMATION CALL: 1-800-BUY-MOEN

1-3/4" (45mm)