

Specifications

COMMERCIAL

DESCRIPTION

- Metal construction with Chrome plated or Classic Brushed Nickel (CBN) finish
- Pressure balancing cycle valve design with 1/4 turn stops
- 3 function transfer valve
- 1/2" CC connections
- Contains: stationary showerhead, hand-held shower with non-positive pause, 69" metal hose, 30" slide bar, drop ell, vacuum breaker and tub filler

Slide bar is NOT DESIGNED TO BE A GRAB BAR

Applicable components are supplied with vandal resistant screws

OPERATION

- Temperature and transfer valves both have ADA compliant lever style handles
- Temperature handle operates counterclockwise through a 270° arc with off at 6 o'clock, and the maximum hot at the 9 o'clock position
- Adjustable temperature limit stop
- Pressure balancing mechanism maintains selected discharge temperature to $\pm 2^{\circ}$
- Transfer valve operates 3 distinct functions

FLOW

- T8343 (2.5 gpm/9.5 L/min) Chrome finish
- T8343CBN (2.5 gpm/9.5 L/min) Classic Brushed Nickel finish
- T8343EP15 (1.5 gpm/5.7 L/min) Chrome finish, WaterSense® certified
- T8343EP15CBN (1.5 gpm/5.7 L/min) Classic Brushed Nickel finish, WaterSense® certified

CARTRIDGE

- Pair with a brass Posi-Temp rough-in valve:
- 8370HD*: 1/2" CC connection without integral stops
- 8371HD*: 1/2" CC connection with integral stops
- 8372HD*: 1/2" IPS connection with integral stops
- 8373HD*: 1/2" PEX connection with integral stops
- 8374HD*: 1/2" CPVC connection with integral stops
- 8375HD*: 1/2" UPONOR connection with integral stops *Includes the 1222HD Brass Posi-Temp Cartridge
- Nonmetallic/nonferrous and stainless steel materials
- Also requires the 3360 3 function transfer rough-in valve
- Accommodates back to back installations

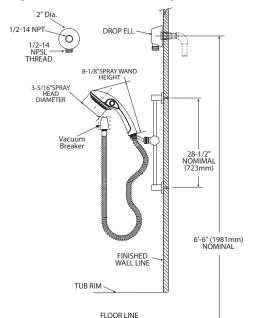
STANDARDS

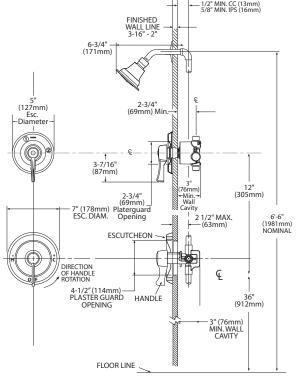
WARRANTY

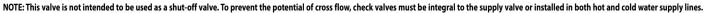
Third party certified to: WaterSense® (only applies to 1.5 gpm), ASME A112.18.1/CSA B125.1 and all applicable requirements referenced therein



Warranted for 5 years against material or manufacturing defects







CRITICAL DIMENSIONS

(DO NOT SCALE)



Three-Function Commercial Tub/Shower System



