

PES-380-PW



c UL us

Features

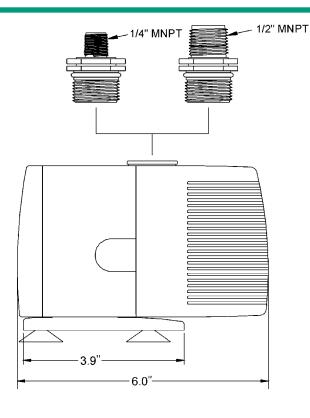
- Environmentally safe, oil-less
- Energy efficient
- Corrosion resistant body
- 15' Cord
- 9' maximum lift
- 35 watts
- 1/2" MNPT adaptor accepts 3/4" I.D. vinyl tubing
- 1/4" MNPT adaptor accepts 1/2" I.D. vinyl tubing
- Easy to remove screened intake

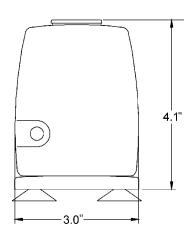
Construction

- Motor Wet-rotor (hysteresis) epoxy encapsulated
- Intermittent Liquid Temp. up to 120°F
- Housing ABS
- Cover ABS
- Volute ABS
- Impeller POM
- Screen ABS
- Motor Shaft Ceramic

PondWorks® statuary and fountain pumps are designed to enhance your water gardening experience, providing you with beauty and serenity through the sights and sounds of a waterfall, stream or fountain nozzle. The mag drive pumps are designed to operate with minimal energy consumption, resulting in low operating costs. The compact size is ideal for use in statuary and fountains, as well as limited space applications. PondWorks® statuary and fountain pumps are designed for submersible use and continuous operation, providing you with low maintenance and peace of mind.

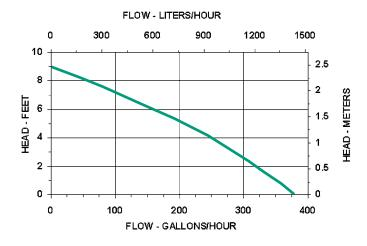
PES-380-PW





Specifications

Model	Item							Per	formance (GPH @ H	ead)	Shu	t Off	Pwr.	Weight			
No.	No.	Discharge	Listings	Volts	Hertz	Amps	Watts	1'	3'	6'	8'	Feet	PSI	Cord (ft.)	(lbs.)	Height	Length	Width
PES-380-F	PW 566294	1/4" MNPT 1/2" MNPT	cULus	120	60	0.58	35	350	287	160	60	9	3.9	15	3.65	4.1	6.0	3.0



PES-380-PW

Head (ft.)	Flow (GPH)	Head (m)	Flow (LPH)			
1	350	0.3	1325			
3	287	0.9	1086			
6	160	1.8	606			
8	60	2.4	227			
9	0	2.7	0			

Little Giant

PO Box 12010 • Oklahoma City, OK 73157 Phone: 888.956.0000 • Fax: 800.701.8046 E-mail: customerservice@littlegiant.com