American Standard

ACCESSORIES 24" TOWEL SHELF with TOWEL BAR

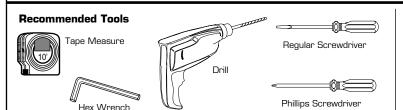
Installation Instructions 8040.300

quality for over 100 years.

To ensure that your installation proceeds smoothlyplease read these instructions carefully before you begin.

Certified to comply with ANSI A112.18.1 U.S. Patent No. D403,750

M968248A



Thank you for selecting American-Standard...the benchmark of fine

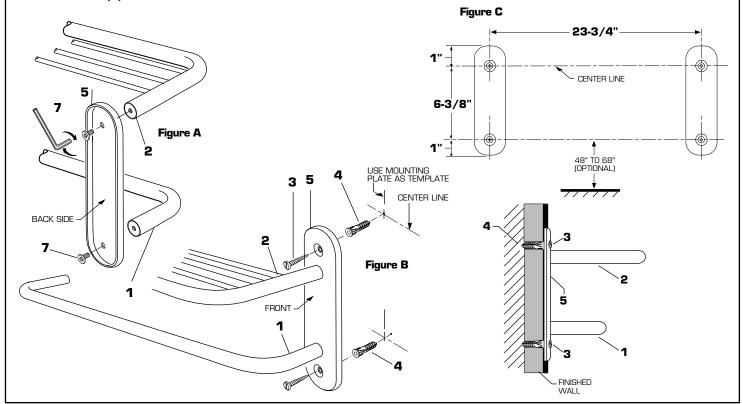
CARE INSTRUCTIONS:

DO: SIMPLY RINSE THE PRODUCT CLEAN WITH CLEAR WATER. DRY WITH A SOFT COTTON FLANNEL CLOTH.

DO NOT: CLEAN THE PRODUCT WITH SOAPS, ACID, POLISH, ABRASIVES, HARSH CLEANERS, OR A CLOTH WITH A COARSE SURFACE.

24" TOWEL SHELF with TOWEL BAR

- Install 24" TOWEL SHELF (2) and TOWEL BAR (1) onto front of MOUNTING PLATES (5) (see Figure A). Secure and tighten the HEX BOLTS (7), from back of MOUNTING PLATES (5) to secure.
- The 24" TOWEL SHELF (2) with TOWEL BAR (1) works best if secured to a wall stud or cross brace within the wall, using the SCREWS (3) supplied.
- Determine desired height and location (optional) and mark a center line. For the 24" TOWEL BAR (2) mark a centerline 24" horizontally from the first location. Using the MOUNTING PLATE (5) as a template mark the two spots for the ANCHORS (4). Repeat for the other MOUNTING PLATE (5). If MOUNTING PLATE (5) is secured to a stud or cross brace drill small pilot holes for SCREWS (3). (see Figure B).
- For installations on drywall, use ANCHORS (4) and SCREWS (3) for securing MOUNTING PLATE (5) to wall. Drill two 1/4" dia. holes then press into drywall until it is seated flush with the wall. Place MOUNTING PLATE (5) over ANCHORS (4) and insert SCREWS (3) provided with #2 Phillips screwdriver. See illustration below. Secure MOUNTING PLATE (5) to wall with SCREWS (3).
- For installations on tiled walls, If ANCHORS (4) and SCREWS (3) are used for securing MOUNTING PLATE (5) drill two 1/4" dia. holes a minimum of 1-1/4" deep. Insert the two ANCHORS (4) flush with face of the finished wall. Secure MOUNTING PLATE (5) to wall with SCREWS (3).

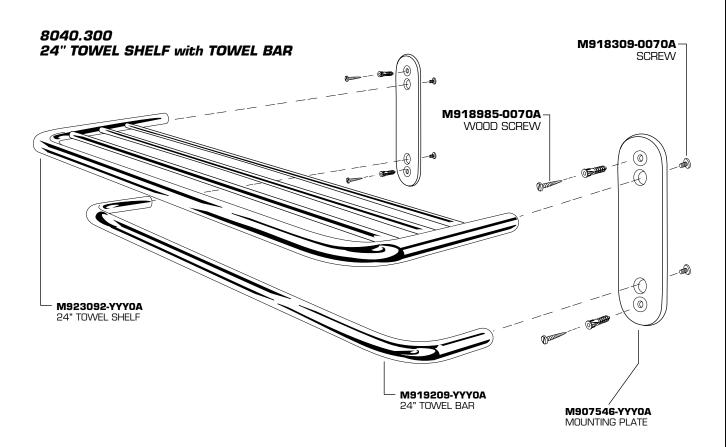


American Standard

ACCESSORIES
24" TOWEL SHELF
WITH TOWEL BAR

MODEL NUMBERS

8040.300



Replace the "YYY" with appropriate finish code

CHROME	002
POLISHED BRASS	099



HOT LINE FOR HELP For toll-free information and answers to your questions, call: 1-800 442-1902 Weekdays 8:00 a.m. to 8:00 p.m. EST

IN CANADA 1-800-387-0369 (TORONTO 1-905-306-1093) Weekdays 8:00 a.m. to 7:00 p.m. EST